



Asia Cement (China) Holdings Corporation 亞洲水泥(中國)控股公司

(Incorporated in the Cayman Islands with limited liability) Stock Code: 743



Contents

- 2 Corporate Information
- 4 Financial Highlights

Condensed Consolidated Financial Statements

- 5 Condensed Consolidated Statement of Comprehensive Income
- 6 Condensed Consolidated Statement of Financial Position
- 7 Condensed Consolidated Statement of Changes in Equity
- 8 Condensed Consolidated Statement of Cash Flows
- 9 Notes to the Condensed Consolidated Financial Statements
- 21 Management Discussion and Analysis
- 26 Other Information



Corporate Information

Board of Directors

Executive Directors

Mr. CHANG, Tsai-hsiung (Vice Chairman)
Dr. WU, Chung-lih (Chief Executive Officer)

Madam CHIANG SHAO, Ruey-huey Mr. CHANG, Chen-kuen

Mr. LIN, Seng-chang

Non-Executive Director

Mr. HSU, Shu-tong (Chairman)

Independent Non-Executive Directors

Mr. LIU, Zhen-tao Mr. LEI, Qian-zhi

Mr. TSIM, Tak-lung Dominic Dr. WONG, Ying-ho Kennedy

Company Secretary

Mr. LO Wai Kit, ACCA, FCPA, CFA

Qualified Accountant

Mr. LO Wai Kit, ACCA, FCPA, CFA

Authorized Representatives

Madam CHIANG SHAO, Ruey-huey

Mr. LO Wai Kit

Members of Audit Committee

Mr. TSIM, Tak-lung Dominic (Chairman)

Mr. HSU, Shu-tong

Dr. WONG, Ying-ho Kennedy

Members of Remuneration Committee

Dr. WONG, Ying-ho Kennedy (Chairman)

Mr. HSU, Shu-tong

Mr. TSIM, Tak-lung Dominic

Members of Nomination Committee

Mr. HSU, Shu-tong (*Chairman*) Mr. TSIM, Tak-lung Dominic Dr. WONG, Ying-ho Kennedy

Members of Independence Committee

Mr. LIU, Zhen-tao (*Chairman*) Mr. TSIM, Tak-lung Dominic Dr. WONG, Ying-ho Kennedy

Registered Office

Cricket Square, Hutchins Drive PO Box 2681, Grand Cayman KY1-1111 Cayman Islands

Principal Place of Business in the PRC

No. 6 Yadong Avenue Ma-Tou Town, Ruichang City Jiangxi Province, PRC

Principal Place of Business in Hong Kong

Portion of Unit B, 11th Floor Lippo Leighton Tower 103 Leighton Road Causeway Bay Hong Kong

Principal Share Registrar and Transfer Office

Royal Bank of Canada Trust Company (Cayman) Limited

4th Floor

Royal Bank House 24 Shedden Road George Town

Grand Cayman KY1-1110

Cayman Islands

Hong Kong Branch Share Registrar and Transfer Office

Tricor Investor Services Limited 26/F, Tesbury Centre 28 Queen's Road East

Wanchai

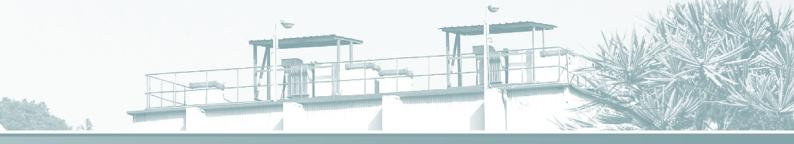
Hong Kong

Principal Bankers

China Construction Bank

Bank of China

Bank of Communications



Hong Kong Legal Adviser

Brandt Chan & Partners in association with SNR DENTON 3201, Jardine House 1 Connaught Place Central Hong Kong

Auditors

Deloitte Touche Tohmatsu 35/F, One Pacific Place 88 Queensway Hong Kong

Stock Code

743

Company Website

www.achc.com.cn

Contact Details

Phone: (852) 2839 3705 Fax: (852) 2577 8040



Financial Highlights

	Six months ended 30 June						
Note	2013 RMB'000 (unaudited)	2012 RMB'000 (unaudited)	% Change Increase/ (Decrease)				
Revenue	3,176,961	3,071,532	3				
Gross profit	583,840	484,776	20				
Profit for the period	263,592	123,443	114				
Profit attributable to owners of the Company	255,876	121,834	110				
Gross profit margin	18%	16%	13				
Net profit margin 1	8%	4%	100				
Earning per share							
— Basic	RMB0.16	RMB0.08	100				
— Diluted	RMB0.16	RMB0.08	100				

		30 June 2013 RMB'000 (unaudited)	31 December 2012 RMB'000 (audited)	
Total assets Net assets		16,904,336 8,991,412	15,648,964 8,883,680	8 1
Liquidity and Gearing				
Current ratio	2	1.29	1.47	
Quick ratio	3	1.11	1.25	
Gearing ratio	4	0.47	0.43	

Notes:

- 1. Net profit margin is calculated as profit for the period divided by revenue.
- 2. Current ratio is calculated as current assets divided by current liabilities.
- 3. Quick ratio is calculated as current assets less inventories divided by current liabilities.
- 4. Gearing ratio is calculated as total liabilities divided by total assets.



Condensed Consolidated Statement of Comprehensive Income

For the six months ended 30 June 2013

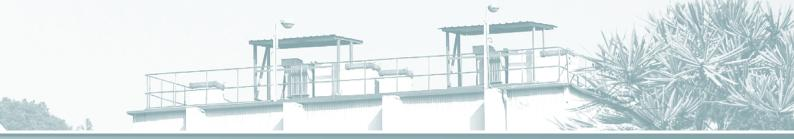
	Notes	Six months end 2013 RMB'000 (unaudited)	ed 30 June 2012 RMB'000 (unaudited)
Revenue		3,176,961	3,071,532
Cost of sales		(2,593,121)	(2,586,756)
Gross profit		583,840	484,776
Other income	4	85,577	90,629
Other gains and losses	5	53,318	(15,671)
Distribution and selling expenses		(169,765)	(159,497)
Administrative expenses		(130,229)	(145,744)
Share of profit of jointly controlled entities		1,593	2,039
Share of profit of an associate		960	1,181
Finance costs		(84,319)	(103,013)
Profit before tax		340,975	154,700
Income tax expense	6	(77,383)	(31,257)
Profit for the period Other comprehensive income: Fair value gain (loss) on hedging instruments designated in cash flow hedges	7	263,592 2,855	123,443
Total comprehensive income for the period		266,447	120,295
Profit for the period attributable to: Owners of the Company Non-controlling interests		255,876 7,716 263,592	121,834 1,609 123,443
Total comprehensive income for the period			
attributable to:		A=0===	4.0.00
Owners of the Company		258,731	118,686
Non-controlling interests		7,716	1,609
		266,447	120,295
Fourier compared to the second	0	RMB	RMB
Earnings per share: Basic	9	0.16	0.08
Diluted		0.16	0.08



Condensed Consolidated Statement of Financial Position

At 30 June 2013

	Notes	30 June 2013 RMB'000 (unaudited)	31 December 2012 RMB'000 (audited)
Non-current assets Property, plant and equipment Quarry Prepaid lease payments Goodwill Other intangible assets Interests in jointly controlled entity Interests in an associate Deferred tax assets Held-to-maturity investments Long term receivables Restricted bank deposits	10 11 12	9,919,426 209,003 578,410 138,759 11,952 30,484 15,942 20,725 175,426 69,588 25,840	9,380,366 214,909 582,957 138,759 13,981 28,891 14,982 20,761 126,225 59,417 25,840
		11,195,555	10,607,088
Current assets Inventories Long term receivables — due within one year Trade and other receivables Prepaid lease payments Amount due from an associate Loan to a related company Held-for-trading investments Restricted/pledged bank deposits Bank balances and cash	14 15 12 16	795,220 13,789 2,482,923 18,168 5,352 396,673 105,094 7,977 1,883,585	757,090 16,011 2,557,010 17,080 4,614 - 55,143 14,814 1,620,114
		5,708,781	5,041,876
Current liabilities Trade and other payables Amounts due to non-controlling interests Amounts due to jointly controlled entity Tax payables Borrowings — due within one year	17 18	781,622 - 3,166 37,603 3,606,392	660,156 2,043 8,267 26,132 2,739,881
		4,428,783	3,436,479
Net current assets		1,279,998	1,605,397
Total assets less current liabilities		12,475,553	12,212,485
Non-current liabilities Provision for environmental restoration Borrowings — due after one year Derivative liabilities Deferred tax liabilities	18 13	7,406 3,453,167 7,684 15,884 3,484,141	6,000 3,294,173 10,539 18,093 3,328,805
Net assets		8,991,412	8,883,680
Capital and reserves Share capital Reserves	19	139,549 8,564,891	139,549 8,461,660
Equity attributable to owners of the Company Non-controlling interests		8,704,440 286,972	8,601,209 282,471
Total equity		8,991,412	8,883,680



Condensed Consolidated Statement of Changes in Equity

For the six months ended 30 June 2013

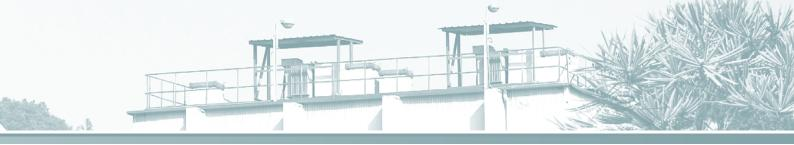
	Attributable to owners of the Company										
	Share capital RMB'000	Share premium RMB'000	Statutory reserves RMB'000	Other reserves RMB'000	Special reserve RMB'000	Share option reserve RMB'000	Hedging reserve RMB'000	Retained profits RMB'000	Sub-total RMB'000	Non- controlling interests RMB'000	Total RMB'000
At 1 January 2012 (audited)	139,549	3,376,570	557,621	286,038	1,673,893	22,134	(7,772)	2,425,002	8,473,035	250,598	8,723,633
Profit for the period Other comprehensive expense for the period	=	-	-	-	-	-	(3,148)	121,834	121,834	1,609	123,443
Total comprehensive (expense) income for the period Appropriation Recognition of equity-settled	-	-	312,843	- -			(3,148)	121,834 (312,843)	118,686	1,609	120,295
share-based payments Dividends recognised as distribution Capital contribution from non-controlling interest	-	-	-	-	-	372	-	(264,564)	372 (264,564)	- (8,745) 18,000	372 (273,309) 18,000
At 30 June 2012 (unaudited)	139,549	3,376,570	870,464	286,038	1,673,893	22,506	(10,920)	1,969,429	8,327,529	261,462	8,588,991
At 1 January 2013 (audited)	139,549	3,376,570	865,965	286,038	1,673,893	22,515	(10,539)	2,247,218	8,601,209	282,471	8,883,680
Profit for the period Other comprehensive income for the period	-	-	-	-	-	-	2,855	255,876	255,876 2,855	7,716	263,592 2,855
Total comprehensive income for the period	-	-	-	-	_	-	2,855	255,876	258,731	7,716	266,447
Appropriation Recognition of equity-settled share-based payments Dividends recognised as distribution	-	-	99,790 - -	-	-	125	-	(99,790) - (155,625)	125 (155,625)	- (3,215)	125 (158,840)
At 30 June 2013 (unaudited)	139,549	3,376,570	965,755	286,038	1,673,893	22,640	(7,684)	2,247,679	8,704,440	286,972	8,991,412



Condensed Consolidated Statement of Cash Flows

For the six months ended 30 June 2013

	Six months ended 30 June		
	2013	2012	
	RMB'000	RMB'000	
	(unaudited)	(unaudited)	
Net cash from operating activities	705,339	853,726	
Net cash used in investing activities	(1,217,029)	(205,370)	
Net cash from (used in) financing activities	775,161	(579,618)	
Net increase in cash and cash equivalents	263,471	68,738	
Cash and cash equivalents at beginning of the period	1,620,114	1,730,867	
Cash and cash equivalents at end of the period,			
represented by bank balances and cash	1,883,585	1,799,605	



Notes to the Condensed Consolidated Financial Statements

For the six months ended 30 June 2013

1. Basis of Preparation

The condensed consolidated financial statements have been prepared in accordance with the applicable disclosure requirements of Appendix 16 of the Rules Governing the Listing of Securities on The Stock Exchange of Hong Kong Limited (the "Listing Rules") and with International Accounting Standard 34 ("IAS 34"), "Interim Financial Reporting".

2. Principal Accounting Policies

The condensed consolidated financial statements have been prepared on the historical cost basis.

Except as described below, the accounting policies and methods of computation used in the condensed consolidated financial statements for the six months ended 30 June 2013 are the same as those followed in the preparation of the Group's annual financial statements for the year ended 31 December 2012.

In the current interim period, the Group has applied, for the first time, the following new and revised Standards amendments and Interpretations to International Financial Reporting Standards ("IFRSs").

Amendments to IFRSs Annual Improvements to IFRSs 2009-2011 Cycle

Amendments to IFRS 1 Government Loans

Amendments to IFRS 7 Disclosures – Offsetting Financial Assets and Financial Liabilities

Amendments to IFRS 10, Consolidated Financial Statements, Joint Arrangements and Disclosure

IFRS 11 and IFRS 12 of Interests in Other Entities: Transition Guidance

IFRS 10 Consolidated Financial Statements

IFRS 11 Joint Arrangements

IFRS 12 Disclosure of Interests in Other Entities

IFRS 13 Fair Value Measurement

Amendments to IAS 1 Presentation of Items of Other Comprehensive Income

IAS 19 (Revised 2011) Employee Benefits

IAS 27 (Revised 2011) Separate Financial Statements

IAS 28 (Revised 2011) Investments in Associates and Joint Ventures

IFRIC 20 Stripping Costs in the Production Phase of a Surface Mine

The application of the above new and revised Standards, Amendments and Interpretations to IFRSs in the current interim period has had no material effect on the amounts reported in these condensed consolidated financial statements and/or disclosures set out in these condensed consolidated financial statements.



Notes to the Condensed Consolidated Financial Statements (continued)

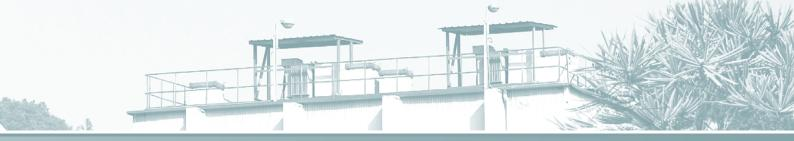
For the six months ended 30 June 2013

3. Segment Information

The following is an analysis of the Group's revenue and results by reportable and operating segments for the period under review:

Six months ended 30 June 2013 (unaudited)

	Cement business RMB'000	Concrete business RMB'000	Total RMB'000	Elimination RMB'000	Consolidated RMB'000
REVENUE					
External sales	2,940,479	236,482	3,176,961	-	3,176,961
Inter-segment sales	46,722	16,752	63,474	(63,474)	-
Total	2,987,201	253,234	3,240,435	(63,474)	3,176,961
RESULT					
Segment result	430,088	6,430	436,518	(11,023)	425,495
Unallocated income				-	18,284
Central administration costs, directors' salaries and other unallocated expense Share of profit of jointly controlled					(21,038)
entities					1,593
Share of profit of an associate					960
Finance costs					(84,319)
Profit before tax					340,975



Notes to the Condensed Consolidated Financial Statements (continued)

For the six months ended 30 June 2013

3. Segment Information (continued)

Six months ended 30 June 2012 (unaudited)

	Cement business RMB'000	Concrete business RMB'000	Total RMB'000	Elimination RMB'000	Consolidated RMB'000
REVENUE					
External sales	2,751,698	319,834	3,071,532	-	3,071,532
Inter-segment sales	46,628	12,419	59,047	(59,047)	_
Total	2,798,326	332,253	3,130,579	(59,047)	3,071,532
RESULT					
Segment result	297,519	(395)	297,124	(14,895)	282,229
Unallocated income					5,085
Central administration costs, directors' salaries and other unallocated expense Share of profit of jointly controlled					(32,821)
entities					2,039
Share of profit of an associate					1,181
Finance costs					(103,013)
Profit before tax					154,700

Segment result represents the profit earned (loss incurred) by each segment without allocation of central administration costs, directors' salaries, share of results of jointly controlled entities and associate, investment income and financial costs. This is the measure reported to the chief operating decision maker for the purpose of resource allocation and performance assessment.

Inter-segment sales were charged at market price or where no market price was available at cost plus a percentage mark-up.



Notes to the Condensed Consolidated Financial Statements (continued)

For the six months ended 30 June 2013

4. Other Income

	Six months e	ended 30 June
	2013 RMB'000 (unaudited)	2012 RMB'000 (unaudited)
Government grant	25,455	53,087
Transportation fee income	4,513	3,051
Sales of scrap materials	902	2,831
Interest income on bank deposits	25,743	26,382
Imputed interest income on long term receivables	83	132
Rental income, net of outgoings	1,152	550
Interest income on held-to-maturity investments	2,899	-
Others	24,830	4,596
	85,577	90,629

5. Other Gains and Losses

	Six months e 2013 RMB'000 (unaudited)	nded 30 June 2012 RMB'000 (unaudited)
(Allowance for) reversal of doubtful debts, net	(106)	979
Dividend income from held-on-trading investments	2,404	_
Exchange gain, net	51,292	(16,650)
Loss on changes in fair value of held-for-trading investments	(48)	_
Loss on disposal of property, plant and equipment	(224)	_
	53,318	(15,671)



Notes to the Condensed Consolidated Financial Statements (continued)

For the six months ended 30 June 2013

6. Income Tax Expense

	Six months e	nded 30 June
	2013 RMB'000 (unaudited)	2012 RMB'000 (unaudited)
Current tax:		
— PRC Enterprise Income Tax ("EIT")	77,932	47,199
Withholding tax paid	1,217	4,895
Underprovision (overprovision) in prior years	407	(322)
Deferred tax credit	(2,173)	(20,515)
	77,383	31,257

For the six months ended 30 June 2013 and 2012, the relevant tax rates for the Group's subsidiaries in the PRC ranged from 15% to 25% and 12.5% to 25%, respectively.

No provision for Hong Kong Profits Tax and Singapore income tax has been made in the condensed consolidated statement of comprehensive income as the Group had no assessable profit arising in these jurisdictions for the six months ended 30 June 2013 and 2012.

7. Profit for the Period

	Six months ended 30 June		
	2013 RMB'000 (unaudited)	2012 RMB'000 (unaudited)	
Profit for the period has been arrived at after charging:			
Depreciation and amortisation	369,586	372,343	

8. Dividends

A final dividend of RMB10 cents per share for the year ended 31 December 2012, amounting to RMB155,625,000, was paid during the six months ended 30 June 2013.

The directors of the Company do not recommend the payment of an interim dividend for the six months ended 30 June 2013 and 2012.



Notes to the Condensed Consolidated Financial Statements (continued)

For the six months ended 30 June 2013

9. Earnings Per Share

The calculation of the basic and diluted earnings per share attributable to the owners of the Company is based on the following data:

	Six months ended 30 June	
	2013 RMB'000 (unaudited)	2012 RMB'000 (unaudited)
Earnings		
Earnings for the purposes of basic and diluted earnings per share		
(profit for the period attributable to owners of the Company)	255,876	121,834
	'000	'000
Number of shares		
Weighted average number of ordinary shares for the purpose of		
basic earnings per share	1,556,250	1,556,250
Effect of dilutive employee share options	_	_
Weighted average number of ordinary shares for the purpose of		
diluted earnings per share	1,556,250	1,556,250

The share options have no dilution effect on the earnings per share for the six months ended 30 June 2013 as the average market price of the Company's share was lower than the exercise price of the options.

10. Property, Plant and Equipment

	Carrying value RMB'000
At 1 January 2012 (audited)	9,557,197
Additions	179,877
Depreciation for the period	(355,368)
Disposals	(676)
At 30 June 2012 (unaudited)	9,381,030
At 1 January 2013 (audited)	9,380,366
Additions	898,557
Depreciation for the period	(351,928)
Disposals	(7,569)
At 30 June 2013 (unaudited)	9,919,426



Notes to the Condensed Consolidated Financial Statements (continued)

For the six months ended 30 June 2013

11. Quarry

	Carrying value RMB'000
At 1 January 2012 (audited)	219,475
Additions	1,604
Amortisation during the period	(6,876)
At 30 June 2012 (unaudited)	214,203
At 1 January 2013 (audited)	214,909
Additions	743
Amortisation during the period	(6,649)
At 30 June 2013 (unaudited)	209,003

12. Prepaid Lease Payment

	Carrying value RMB'000
At 1 January 2012 (audited)	551,506
Transfer from deposits paid for land use rights	-
Additions	-
Amortisation during the period	(7,596)
At 30 June 2012 (unaudited)	543,910
At 1 January 2013 (audited)	600,037
Additions	5,029
Amortisation during the period	(8,488)
At 30 June 2013 (unaudited)	596,578



Notes to the Condensed Consolidated Financial Statements (continued)

For the six months ended 30 June 2013

13. Derivative Financial Instruments

Six months ended 30 June 2013 and 2012

At 30 June 2013, the Group had an outstanding US\$ interest rate swap contract designated as a highly effective hedging instrument in order to hedge the Group's cash flow interest rate exposure on US\$ denominated floating rate bank borrowings.

The terms of the US\$ interest rate swap contract has been negotiated to match the terms of the US\$ denominated floating rate bank borrowings.

Major terms of the US\$ interest rate swap are as follows:

Notional amount	Maturity	Swaps
US\$50,000,000	20.10.2015	From London Interbank Offering Rate ("LIBOR") to 1.75% per annum

As at 30 June 2013, fair value gain of RMB2,855,000 (2012: fair value loss of RMB3,148,000) has been recognised in other comprehensive income and accumulated in equity. It will be reclassified to profit or loss in the periods in which payments of interest on the US\$ denominated floating rate bank borrowings are recognised.

The fair value of the US\$ interest rate swap is measured at the present value of future cash flows estimated and discounted based on the applicable yield curves derived from quoted interest rates.

14. Inventories

	30 June 2013 RMB'000 (unaudited)	31 December 2012 RMB'000 (audited)
Spare parts and ancillary materials	356,307	333,619
Raw materials	301,005	287,727
Work in progress	74,794	61,723
Finished goods	63,114	74,021
	795,220	757,090



Notes to the Condensed Consolidated Financial Statements (continued)

For the six months ended 30 June 2013

15. Trade and Other Receivables

	30 June 2013 RMB'000 (unaudited)	31 December 2012 RMB'000 (audited)
Trade receivables	1,162,274	1,116,918
Less: accumulated allowance	(62,721)	(62,889)
	1,099,553	1,054,029
Bills receivable	1,073,873	1,251,709
	2,173,426	2,305,738
Other receivables	311,829	253,604
Less: accumulated allowance	(2,332)	(2,332)
	2,482,923	2,557,010

The Group has a policy of allowing a credit period from 30 to 90 days for cement customers whereas longer credit term are occasionally allowed to certain selected customers with good credit histories. In addition, the Group's credit policy for the concrete customers are generally after the completion of the construction by the buyers, which on average is about 180 to 365 days.

The following is an aged analysis of trade receivables net of allowance for doubtful debts presented based on the invoice date at the end of the reporting period:

	30 June 2013 RMB'000 (unaudited)	31 December 2012 RMB'000 (audited)
0 – 90 days	682,245	660,214
91 – 180 days	200,531	213,611
181 – 365 days	195,696	139,828
Over 365 days	21,081	40,376
	1,099,553	1,054,029



Notes to the Condensed Consolidated Financial Statements (continued)

For the six months ended 30 June 2013

16. Loan to a Related Company

Loan to a related company of RMB396,673,000 is unsecured, interest free and repayable on 16 June 2014.


17. Trade and Other Payables

	30 June 2013 RMB'000 (unaudited)	31 December 2012 RMB'000 (audited)
Trade and bills payables	318,810	304,331
Other payables and accruals	462,812	355,825
	781,622	660,156
Analysed for reporting purposes as:		
Non-current liabilities	_	-
Current liabilities	781,622	660,156
	781,622	660,156

The following is an aged analysis of trade and bills payables presented based on the invoice date at the end of the reporting period:

	30 June 2013 RMB'000 (unaudited)	31 December 2012 RMB'000 (audited)
0 – 90 days	303,264	272,654
91 – 180 days	3,649	15,601
181 – 365 days	4,862	7,517
Over 365 days	7,035	8,559
	318,810	304,331

Trade payables principally comprise amounts outstanding for trade purchases. The average credit period for trade purchases is 30 to 90 days.



Notes to the Condensed Consolidated Financial Statements (continued)

For the six months ended 30 June 2013

18. Borrowings

During the six months ended 30 June 2013, the Group obtained new bank loans of approximately RMB1,780 million and repaid bank loans of approximately RMB754 million in accordance with the repayment terms. The new loans raised are denominated in United States dollar and RMB, unsecured and carry interest at floating market rates ranging from 1.05% to 5.04% per annum. The proceeds were used as general working capital for the Group and for the construction of new production lines.

At 30 June 2013, the US\$ denominated floating rate bank borrowings being hedged by the Group's US\$ interest rate swap contract (Note 13) has a carrying amount of US\$50,000,000 with contractual interest rate of 3-month LIBOR and matures in October 2015.

19. Share Capital

Issued share capital as at 30 June 2013 amounted to RMB139,549,000. There were no movements in the issued share capital of the Company for the six months 30 June 2013.

20. Commitments

	30 June 2013 RMB'000 (unaudited)	31 December 2012 RMB'000 (audited)
Capital expenditure in respect of acquisition of property, plant and equipment and land use rights contracted for but not provided in the condensed consolidated financial statements	1,230,109	436,313

21. Related Party Transactions

	Six months ended 30 June	
	2013 RMB'000 (unaudited)	2012 RMB'000 (unaudited)
Jointly controlled entities:		
Transportation expenses	34,818	35,781
Associate:		
Sale of goods	6,092	8,287



Notes to the Condensed Consolidated Financial Statements (continued)

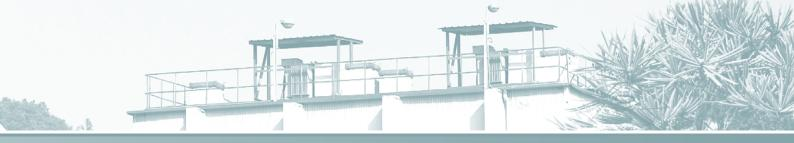
For the six months ended 30 June 2013

21. Related Party Transactions (continued)

The remuneration of directors was as follows:

	Six months ended 30 June		
	2013 201 RMB'000 RMB'00 (unaudited) (unaudited)		
Short-term employee benefits	3,727	3,523	
	3,727	3,523	

The remuneration of directors is determined by having regard to the performance of individuals and market trends.



Management Discussion and Analysis

Business and Financial Review

Since the start of 2013, the Chinese government has been placing its priority on "achieving stable growth" to cope with the complex and volatile domestic and international environment. With this priority set, which is aimed at improving the quality of economic growth and efficiency, the government continued to carry out proactive fiscal policy and prudent monetary policy, along with the constant strengthening of and adjustment of macro-economic policies that strove to enhance government functions, promote industry transformation and restructuring, so as to achieve stable national economic growth.

In the first half of 2013, China produced 1.07 billion tons of cement, representing an 8% increase from 990 million tons of cement produced in the same period in 2012 (the first half of 2012 saw a 5% increase compared to that of the first half of 2011). Together with a considerable drop in the growth of new capacity and continued elimination of obsolete capacity by the government, this led to significant improvement in the supply and demand relationship of the cement industry. Although market competition remained ferocious, enterprises were gradually behaving rational. In addition, cement price had stopped falling and begun to rise in the second quarter after it plunged to its bottom in the first quarter, resulting in a steady rise in the overall industry profitability.

In the face of changes in the macro-economic environment, the Group, during the first half of 2013, continued to strengthen its competitiveness by maintaining full disposal of all output, as well as to improve production efficiency. The Group had broadened the sources of coal purchase to secure stable supply and lower coal consumption costs. The Group is also a pioneer in observing the State's denitrification policy, to lower the emission of nitrogen oxide (NOx). To intensify market penetration, the Group had lifted its local market share in various regions, with an attempt to enlarge profit margins. The Group had strengthened its distribution network, and increased the number of outlets and strengthened marketing in the rural area, in order to accelerate the market dominance of cement products under the Group's brand name in the rural area. In addition, the Group had capitalized on the waterway transport of Yangtze River to expand downstream sales points. Through the abovementioned efforts, the Company's cement sales amounted to 11.46 million tonnes, representing an 18% increase from 9.70 million tonnes in the first half of 2012, while cement production costs per tonne decreased by 8% year-on-year. As such, the Group's gross profit increased by 20%.

Revenue

The table below shows the sales breakdown by region during the reporting period:

	For the six months ended		
	30 June 30 Ju		
	2013	2012	
	RMB'000	RMB'000	
	(unaudited)	(unaudited)	
Region			
Central Yangtze River	1,858,817	1,827,544	
Sichuan Region	756,300	654,284	
Yangtze River Delta & Others	561,844	589,704	
Total	3,176,961	3,071,532	



Management Discussion and Analysis

Business and Financial Review (continued)

Revenue (continued)

In the reporting period, the Group's revenue amounted to RMB3,177.0 million, representing an increase of RMB105.5 million or 3% from that of RMB3,071.5 million for the corresponding period of 2012. The increase in revenue was mainly attributable to the improvement of China's fixed asset investment since the fourth quarter of 2012.

In respect of revenue contribution for the six months ended 30 June 2013, sales of cement products and related products accounted for 92% (2012: 92%) and the sales of ready-mix concrete accounted for 8% (2012: 8%). The table below shows the sales breakdown by product during the reporting period:

	For the six months ended		
	30 June	30 June	
	2013	2012	
	RMB'000	RMB'000	
	(unaudited)	(unaudited)	
Cement products	2,801,184	2,540,436	
Clinker	45,049	174,101	
Blast-furnace slag powder	65,210	96,312	
RMC	265,518	260,683	
Total	3,176,961	3,071,532	

Cost of Sales and Gross Profit

The Group's cost of sales primarily includes cost of raw materials, fuel expenses (consisting of coal and electricity), employee compensation and benefits, depreciation and amortization and other overhead costs. During the period under review, the Group's cost of sales was RMB2,593.1 million (2012: RMB2,586.8 million) which remained stable due to the decrease in cost of coal.


The gross profit for the six months ended 30 June 2013 was RMB583.8 million (2012: RMB484.8 million), representing a gross profit margin of 18% on revenue (2012: 16%). The improvement in gross profit was mainly attributable to an increase in sales volume of cement products and a decrease in cost of coal when compared with that of the corresponding period of the previous year.

Other Income

Other income mainly comprises government grants, transportation fee income, interest income and sales of scrap materials. For the six months ended 30 June 2013, other income amounted to RMB85.6 million, representing a decrease of RMB5.0 million or 6% from RMB90.6 million for the corresponding period in 2012. The decrease in other income was attributable to the decrease in government grants during the period under review.

Other Gains and Losses

Other gains and losses mainly comprise exchange gains and allowance of doubtful debts. For the period under review, other gains and losses amounted to the gains of RMB53.3 million, representing an increase of RMB69.0 million from the losses of RMB15.7 million for the corresponding period in 2012. The increase in other gains and losses was principally attributable to the increase in exchange gain from US dollar denominated bank borrowings.



Business and Financial Review (continued)

Distribution and Selling Expenses, Administrative Expenses and Finance Costs

For the six months ended 30 June 2013, the distribution and selling expenses amounted to RMB169.8 million, representing an increase of RMB10.3 million or 6% from RMB159.5 million for the corresponding period of 2012. The increase in distribution and selling expenses was attributable to the increase in sales volume of cement products during the period under review.

Administrative costs, including employee compensation and benefits, depreciation expenses and other general office expenses decreased by 11%, to RMB130.2 million from RMB145.7 million for the corresponding period of 2012. The decrease was attributable to decrease in the bonus and benefits of employees.

The decrease in finance costs was mainly due to (i) more borrowing costs capitalized during the period under review since the construction of two production lines and (ii) decrease in interest rate.

Profit for the Period

In the reporting period, the net profit of the Group amounted to RMB263.6 million, representing an increase of RMB140.2 million or 114% from RMB123.4 million for the corresponding period of 2012, while the net profit margin also increased from 4% to 8%. The improvement in net profit was mainly attributable to an increase of sales volume of cement products and a decrease of coal cost.

Financial Resources and Liquidity

The Group maintained a healthy financial and liquidity position for the six months ended 30 June 2013. The total assets increased by 8% to approximately RMB16,904.3 million (31 December 2012: approximately RMB15,649.0 million) while the total equity increased by 1% to approximately RMB8,991.4 million (31 December 2012: approximately RMB8,883.7 million).

As at 30 June 2013, the Group's cash and cash equivalents amounted to approximately RMB1,883.6 million (31 December 2012: approximately RMB1,620.1 million). After deducting the total interest-bearing borrowings of RMB7,059.6 million (31 December 2012: approximately RMB6,034.1 million), the Group had a net borrowing of approximately RMB5,176.0 million (31 December 2012: approximately RMB4,414.0 million).

As at 30 June 2013, the Group's gearing ratio was approximately 47% (31 December 2012: 43%). The calculation of the gearing ratio was based on total liabilities and total assets as at 30 June 2013 and 31 December 2012, respectively.

Borrowings

The maturity profiles of the Group's borrowings outstanding as at 30 June 2013 and 31 December 2012 are summarized as below:

	30 June 2013 RMB'000 (unaudited)	31 December 2012 RMB'000 (audited)
Within one year In the second year In the third to fifth year	3,606,392 1,814,055 1,639,112	2,739,881 1,584,447 1,709,726
	7,059,559	6,034,054



Management Discussion and Analysis

Business and Financial Review (continued)

Capital Expenditure and Capital Commitments

Capital expenditure for the six months ended 30 June 2013 amounted to approximately RMB1,183.8 million (31 December 2012: approximately RMB627.3 million) and capital commitments as at 30 June 2013 amounted to approximately RMB1,230.1 million (31 December 2012: approximately RMB436.3 million). Both the capital expenditure and capital commitments were mainly related to the purchase of plant and equipment for the new production lines. The Group anticipates funding those commitments from future operating revenue, bank borrowings and other sources of finance when appropriate.

Pledge of Assets

The Group did not have any pledges or charges on assets as at 30 June 2013 (31 December 2012: None).

Contingent Liabilities

As at the date of this report and as at 30 June 2013, the Board was not aware of any material contingent liabilities.

Human Resources

As at 30 June 2013, the Group had 4,090 employees. The Group participates in retirement insurance, medicare, unemployment insurance and housing funds according to the applicable laws and regulations of the PRC for its employees in the PRC and makes contributions to the Mandatory Provident Fund Scheme of Hong Kong for its employees in Hong Kong. The Group remunerates its employees in accordance with their work performance and experience. The remuneration packages are subject to review on a regular basis.

In addition, the Group also adopted the Pre-IPO Share Option Scheme and Share Option Scheme, where eligible directors and employees are entitled to various share options to subscribe for ordinary shares in the Company in accordance with their past and potential contribution to the growth of the Group. As at 30 June 2012, about 11,578,000 share options were granted under the Pre-IPO Share Option Scheme and no share options have been exercised yet. Also, as at 30 June 2013, no share options have been granted or agreed to be granted pursuant to the Share Option Scheme.


Material Acquisition and Disposals of Subsidiaries and Affiliated Companies

The Group did not make any material acquisition or disposals of subsidiaries or affiliated companies during the six months ended 30 June 2013.

Foreign Exchange Risk Management

The Group's sales and purchases during the reporting period were mostly denominated in Renminbi. However, some of the Group's bank borrowings were denominated in other foreign currencies.

The RMB is not a freely convertible currency. Future exchange rates of the RMB could vary significantly from the current or historical exchange rates as a result of controls that could be imposed by the PRC government. The exchange rates may also be affected by economic developments and political changes domestically and internationally, and the demand and supply of the RMB. The appreciation or devaluation of the RMB against foreign currencies may have an impact on the operating results of the Group.



Business and Financial Review (continued)

Foreign Exchange Risk Management (continued)

The Group currently does not maintain a foreign currency hedging policy. However, the management monitors the foreign exchange exposure and will consider hedging significant foreign currency exposure should the need arise. At 30 June 2013, the Group had an outstanding US\$ interest rate swap contract of US\$50,000,000 to hedge the Group's cash flow interest rate exposure on certain US\$ denominated floating rate bank borrowings.

Prospects

Looking forward to the second half of 2013, economic policies are expected to remain stable, while the 7.5% annual economic growth target will be met. The cement market is expected to maintain a steady growth, mainly driven by the situation where increase in demand will be greater than that of supply. First, the National Development and Reform Commission ("NDRC") and Ministry of Industry and Information Technology issued a (2013) No. 892 document, taking severe measures to address the problems of excessive capacities by prohibiting new capacity development and suspension of unauthorised project under construction. Meanwhile, China Building Materials Federation announced the tightening of cement production licence management, and is determined to restrict the granting of production licenses with strict compliance to industrial policies. In addition, with more stringent environmental protection requirements (denitrification and the new national standard for energy consumption of per unit cement produced), the unit cost of cement products is bound to increase. As a result, the chances of survival of small and medium sized manufacturers or those with inefficient manufacturing processes will be further reduced, thereby eliminating these manufacturers from the market. Pressure from excessive capacities is therefore likely to be eased. Second, urbanisation, which is an inevitable trend in the development of China, is a key task for the new government in China. The central government will hold a specialised meeting on "urbanization", to prepare, in detail, the policies and measures for introducing a new type of urbanisation. Furthermore, massive construction of ancillary facilities in response to "urbanisation", including housing, infrastructure and transportation, and other public facilities (schools, hospitals and stadiums etc.) will create huge demand for cement, benefiting the industry in the long run. Third, the government has recently proposed to focus on accelerating the development of mass transit system, including inter- and intra-city railway and integrated transport hubs. The Group can benefit directly from the construction of intercity railway, given the extensive coverage of the economicallydeveloped cities along the mid and down stream of the Yangtze River by the Group's various production plants. Moreover, the government's proactive and continued support for the development of agricultural modernisation, affordable housing and hydraulic facilities will drive sustainable and stable growth in cement demand. It is believed that, although third quarter is traditionally a low season for the industry, the stable market environment at the end of the second quarter is expected to continue. The Group's Jiangxi Yadong No. 5 and No. 6 kilns will commence production in the fourth quarter, just in time to greet the industry's traditional peak season, and are expected to achieve favourable sales and output volumes.

In the second half of 2013, the Group will seize the opportunity brought forth by the improvement of the cement industry. In addition to pushing forward the completion of Jiangxi Yadong No. 5 and No. 6 kilns, the Group plans to construct silos at strategic locations along the Yangtze River and to expand downstream commercial concrete business, to develop and operate an aggregate business. The Group strives to optimise its sales network and create synergy among the various operations within the Group. The Group will continue to uphold its stringent environmental standards, comply strictly with the government's energy saving and emission reduction policies, and set an example for the entire industry.



Other Information

Disclosure of Interests

Directors' and Chief Executives' Interests and Short Positions in Shares, Underlying Shares and Debentures


As at 30 June 2013, the interests and short positions of the Directors and chief executives of the Company in the shares, underlying shares and debentures of the Company or its associated corporations (within the meaning of Part XV of the Securities and Futures Ordinance ("SFO")) which (a) were required to be notified to the Company and the Stock Exchange pursuant to Divisions 7 and 8 of Part XV of the SFO (including interests and short positions which they were taken or deemed to have under such provisions of the SFO) or (b) were required to be entered in the register maintained by the Company pursuant to section 352 of the SFO or (c) were required, pursuant to the Model Code for Securities Transactions by Directors of Listed Issuers (the "Model Code") as set out in Appendix 10 of the Rules Governing the Listing of Securities on the Stock Exchange (the "Listing Rules"), to be notified to the Company and the Stock Exchange, were as follows:

Long positions in shares and underlying shares of the Company

	Numl	% of the			
Name of Director	Personal Equi interests derivativ (Note		Total interests	Company's issued shares	
Mr. Chang, Tsai-hsiung	120,000	1,500,000	1,620,000	0.10	
Mr. Wu, Chung-lih	_	400,000	400,000	0.03	
Madam Chiang Shao, Ruey-huey	150,000	400,000	550,000	0.04	
Mr. Hsu, Shu-tong		3,000,000	3,000,000	0.19	
Mr. Chang, Chen-kuen	30,000	400,000	430,000	0.03	
Mr. Lin, Seng-chang	_	400,000	400,000	0.03	

Note:

1. This represented interests in options granted to Directors under the Pre-IPO Share Option Scheme to subscribe for shares of the Company, further details of which are set forth under the section headed "Share Option Schemes" to this report.



Disclosure of Interests (continued)

Directors' and Chief Executives' Interests and Short Positions in Shares, Underlying Shares and Debentures (continued)

Long positions in shares and underlying shares of associated corporation

			Type of interest		_	
Name of Director	Name of associated corporation	Personal	Through spouse	Corporate	Total No. of ordinary shares in the associated corporation	% of shareholding in the associated corporation
Mr. Chang, Tsai-hsiung	Asia Cement Corporation ("Asia Cement")	441,514	58,514	_	500,028	0.02%
	Oriental Industrial Holdings Pte., Ltd	2,000	_	_	2,000	0.0004%
	("Oriental Industrial")					
Madam Chiang Shao, Ruey-huey	Asia Cement	73,637	2,349	_	75,986	0.002%
	Oriental Industrial	1,000	_	_	1,000	0.0002%
Mr. Hsu, Shu-tong	Asia Cement	22,374,409	7,808,855	_	30,183,264	0.93%
	Asia Cement (Singapore) Private Limited ("Asia Cement Singapore")	2	_	_	2	0.00002%
	Oriental Industrial	4,000	_	_	4,000	0.0007%
Mr. Chang, Chen-kuen	Asia Cement	11,417	5,150	_	16,567	0.0005%
Mr. Lin, Seng-chang	Asia Cement	7,115	458	_	7,573	0.0002%

Saved as disclosed above, as at 30 June 2013, none of the Directors and chief executives of the Company and their associates had any interests or short positions in any shares, underlying shares and debentures of the Company or any of its associated corporations (within the meaning of Part XV of the SFO) that was required to be recorded in the register maintained by the Company pursuant to Section 352 of the SFO or as otherwise notified to the Company and the Stock Exchange pursuant to the Model Code.



Other Information

Substantial Shareholders' and Other Persons' Interest in Shares and Underlying Shares

As at 30 June 2013 and to the best knowledge of the Directors and chief executives of the Company, persons (other than Directors or chief executives of the Company) who had an interest or short position, in the shares and underlying shares of the Company, as recorded in the register required to be kept by the Company under Section 336 of the SFO were as follows:

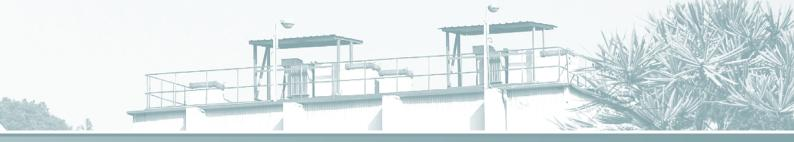
Long Positions in Shares Substantial shareholders

Name	Capacity	Number of Shares	Approximate % of issued share capital of the Company
Asia Cement (note 1)	Beneficial owner and interest by attribution	1,136,074,000	73.00%

Note:

1. Asia Cement beneficially owns approximately 68.19% interest of the Company. Asia Cement Singapore holds approximately 4.10% interest in the Company, which is approximately 99.96% owned by Asia Cement. Asia Cement is deemed to be interested in approximately 4.10% interest of the Company by virtue of its corporate interest in Asia Cement Singapore. Further, Falcon Investments Private Limited holds approximately 0.71% interest in the Company and is owned as to 100% by U-Ming Marine Transport (Singapore) Private Limited, which is in turn owned as to 99.99% by U-Ming Marine Transport Corporation. U-Ming Marine Transport Corporation is owned as to 38.66% by Asia Cement. Asia Cement is deemed to be interested in approximately 0.71% interest of the Company under the SFO.

Save as disclosed above, as at 30 June 2013, the Company had not been notified by any persons (other than the Directors or chief executives of the Company) also had interests or short positions on the shares or underlying shares of the Company which were recorded in the register required to be kept by the Company under section 336 of the SFO.



Share Option Schemes

(a) Pre-IPO Share Option Scheme

Pursuant to the Pre-IPO Share Option Scheme adopted on 13 December 2007, the Company has granted certain options to eligible directors, senior management and employees of the Group to subscribe for ordinary shares in the Company subject to the terms and conditions stipulated under the Pre- IPO Share Option Scheme. The exercise price shall be 85% of the final offer price to the public. The Pre- IPO Share Option Scheme will remain in force for a period of 6 years from the grant date.

At 30 June 2013, 11,578,000 options were granted under the Pre-IPO Share Option Scheme, and no such share options have yet been exercised. Share options granted under the Pre-IPO Share Option Scheme are exercisable at HK\$4.2075 per share. The holders of the said share options may exercise options pursuant to the following schedules of vesting period and percentage:

(i) The employee of the Group

Period that the share options can be exercised after the share options are granted	Maximum accumulated percentage of share options exercisable
Attaining 2 years	30%
Attaining 3 years	60%
Attaining 4 years	80%
Attaining 5 years	100%

(ii) The director of the Group

Period that the share options can be exercised after the share options are granted	Maximum accumulated percentage of share options exercisable
Attaining 1 years	33.3%
Attaining 2 years	66.6%
Attaining 3 years	100%



Other Information

Share Option Schemes (continued)

(a) Pre-IPO Share Option Scheme (continued)

(iii) Eligible persons who are neither employees nor directors of the Group may exercise the share options after 6 months the share options are granted to them.

Details of the share options outstanding as at 30 June 2013 which have been granted under the Pre-IPO Share Option Scheme are as follows:


Name	Date of Grant	Options outstanding at 1 January 2013	Granted during the period	Options exercised during the period	Option lapsed on expiry	Options cancelled upon termination of employment	Option outstanding at 30 June 2013
Directors							
Mr. Chang, Tsai-hsiung	17 April 2008	1,500,000	_	_	_	_	1,500,000
Madam Chiang Shao, Ruey-huey	17 April 2008	400,000	_	_	_	_	400,000
Mr. Hsu, Shu-tong	17 April 2008	3,000,000	_	_	_	_	3,000,000
Mr. Chang, Chen-kuen	17 April 2008	400,000	_	_	_	_	400,000
Mr. Lin, Seng-chang	17 April 2008	400,000	_	_	_	_	400,000
Mr. Wu Chung-lih	17 April 2008	400,000	_	_	_	_	400,000
Other employees	17 April 2008	5,478,000	_	_	_	_	5,478,000
		11,578,000	_		_		11,578,000

(b) Share Option Scheme

The terms of the Share Option Scheme are in accordance with the provisions of Chapter 17 of the Listing Rules. The purpose of the Share Option Scheme is to provide incentive or reward to eligible persons for their contribution to, and continuing efforts to promote the interests of, the Company and to enable the Company and its subsidiaries to recruit and retain high-calibre employees.

The Directors may, at their discretion, offer eligible persons (being full time or part time employees, executive directors, non-executive directors and independent non-executive directors or consultant of the Group or any person whom the Board considers, in its sole discretion, has contributed or contributes to the Group) who the Board may in its absolute discretion select to subscribe for the shares.

Initially the maximum number of shares which may be issued upon exercise of all the options to be granted under the Share Option Scheme or any other share option schemes adopted by the Company (and to which the provisions of Chapter 17 of the Listing Rules are applicable) shall not exceed 10% of the aggregate number of the shares in issue as at the date of the Listing. The total number of shares which may be issued upon exercise of all the options granted and yet to be exercised under the Share Option Scheme or any other share option schemes adopted by the Company (and to which the provisions of Chapter 17 of the Listing Rules are applicable) must not exceed 30% of the aggregate number of the shares in issue from time to time.



Share Option Schemes (continued)

(b) Share Option Scheme (continued)

Unless approved by the shareholders, the total number of shares issued and to be issued upon exercise of the options granted to each participant (including exercised, cancelled and outstanding options) under the Share Option Scheme or any other share option scheme adopted by the Company (and to which the provisions of Chapter 17 of the Listing Rules are applicable) in any 12 month period must not exceed 1% of the shares in issue as at the date of grant.

The vesting periods, exercise periods and vesting conditions maybe specified by the Company at the time of the grant, and the share options shall expire no later than 10 years from the relevant date of grant.

At the time of the grant of the options, the Company may specify any performance target(s) which must be achieved before the options can be exercised. The Share Option Scheme does not contain any performance targets.

The amount payable by a grantee on acceptance of a grant of options is HK\$1.00. The subscription price for the shares of the Company being the subject of the options shall be no less than the highest of (i) the closing price of the shares as stated in the daily quotation sheet issued by the Stock Exchange on the date of grant; (ii) the average closing price of the shares as stated in the daily quotation sheets issued by the Stock Exchange for the five Stock Exchange business days immediately preceding the date of grant; and (iii) the nominal value of a share on the date of grant. The Share Option Scheme will expire on 26 April 2018. No options have been granted under the Share Option Scheme as at 30 June 2012, or as at the date of this Interim Report.

Corporate Governance

The Company has complied with all of the code provisions of the Corporate Governance Code and Corporate Governance Report ("CG Code") as set out in Appendix 14 of the Listing Rules during the six months ended 30 June 2013, except the following:

Code provision A.1.8 of the CG Code requires that the Company should arrange appropriate insurance cover in respect of legal action against its directors. With regular and timely communications among the Directors and the management of the Group, the management of the Group believes that all potential claims and legal actions against the Directors can be handled effectively, and the possibility of actual litigation against the Directors is low. Nevertheless, the Board will review this arrangement from time to time in light of the prevailing circumstances and arrange for appropriate insurance coverage as soon as practicable.

Code provision A.6.7 of the CG Code requires that independent non-executive directors and other non-executive directors shall attend general meetings and develop a balanced understanding of the views of shareholders. Mr. Liu, Zhen-tao and Mr. Lei, Qian-zhi, the independent non-executive Directors were unable to attend the annual general meeting of the Company held on 22 May 2013 as they were out of town for other businesses.

Audit Committee

The Company established the Audit Committee on 27 April 2008 with written terms of reference in compliance with the Corporate Governance Code and Corporate Governance Report as set forth in Appendix 14 to the Listing Rules. The primary duties of the Audit Committee include the review of financial reporting processes and internal control system of the Group. Currently, the Audit Committee comprises Mr. Tsim, Tak-lung Dominic (Chairman), Mr. Hsu, Shu-tong and Dr. Wong Ying-ho Kennedy, all of whom are non-executive Directors and the majority of whom are independent non-executive Directors. The Audit Committee of the Company has reviewed the results of the Company for the six months ended 30 June 2013.



Other Information

Remuneration Committee

The Company has established the Remuneration Committee with written terms of reference in compliance with the Corporate Governance Code and Corporate Governance Report as set forth in Appendix 14 to the Listing Rules. The primary duties of the Remuneration Committee include the review of Directors' and senior management's remuneration packages, bonuses and other compensation. Currently, the Remuneration Committee comprises Dr. Wong Ying- ho Kennedy (Chairman), Mr. Tsim, Tak-lung Dominic and Mr. Hsu, Shu-tong, all of whom are non-executive Directors and the majority of whom are independent non-executive Directors.

Nomination Committee

The Company has established the Nomination Committee with written terms of reference in compliance with the Corporate Governance Code and Corporate Governance Report as set forth in Appendix 14 to the Listing Rules. The primary duties of the Nomination Committee are to review the structure, size and composition of the Board, identify individuals suitability qualified to become members of the Board. Currently, the Nomination Committee comprises Mr. Hsu, Shu-tong (Chairman), Mr. Tsim, Tak-lung Dominic and Dr. Wong Ying-ho Kennedy, all of whom are non-executive Directors and the majority of whom are independent non-executive Directors.

Independence Committee

The Company has established the Independence Committee. The primary duties of the Independence Committee include the review of transactions between the Group, Asia Cement and Far Eastern Group and assess any potential conflict of interest between them. Save as disclosed in the section headed "Relationship with Asia Cement" and "Connected Transactions" in the Prospectus, no additional ongoing relationships or potential conflict of interests was identified in the period under review.

Model Code of Securities Transactions by Directors

The Company has adopted the Model Code as set out in Appendix 10 to the Listing Rules as its own code of conduct for dealings in securities of the Company by the Directors. Having made specific enquiry of all Directors, all Directors confirmed that they had complied with the required standard as set out in the Model Code throughout the six months ended 30 June 2013.

Purchase, Sale or Redemption of Listed Securities

During the six months ended 30 June 2013, neither the Company nor any of its subsidiaries had purchased, sold or redeemed the Company's listed securities.

Appreciation

The Board would like to express its sincere gratitude to the management of the Group and all the staff for their hard work and dedication, as well as its shareholders, business partners, bankers and auditors for their support to the Group throughout the period.

By order of the Board

Asia Cement (China) Holdings Corporation

Mr. Hsu, Shu-tong

Chairman

Hong Kong, 14 August 2013